



# Hydrogen Sulfide Gas Module 0-100ppm TB200B-ES1/ES4-H<sub>2</sub>S-100-01 Technical Specification

Easy Gas Sensor Module Solutions www.ecsense.com www.ecsense.cn




## Product Overview

The TB200B-Series Hydrogen Sulfide Gas Module is the perfect combination of state of the art sensing device with a sophisticated circuit board. The EC Sense gas sensor is a solid polymer sensor featuring long lifetime, robustness, low power consumption, and many other advantages based on electrochemical principles.

The TB200B module serves an UART digital output for ease-of-use, eliminating the need for customers to understand the sensor application and the tedious work of calibration.

## >> Features

- Low power consumption and sleeping mode (suitable for and IoT applications)
- Combined with intelligent algorithms, it has stronger adaptability to the environment, more accurate detection, and stable zero point
- Good anti-toxicity, no consumption of chemical materials, more than 5 years lifetime
- New microcircuit design, strong anti-electromagnetic interference ability
- Fast response, fast return to zero, plug and play
- Independent temperature and humidity digital sensor output
- If the smallest size and lowest power consumption in the electrochemical field
- RoHS approved eco-friendly design





## >> Application

- Personal occupational safety protection testing
- Petrochemical industry
- ☞ Confined space working environment detection application
- Some For odor and malodorous gas detection
- Sewage treatment plant application testing
- In H<sub>2</sub>S detection of landfill and disposal environment
- Real-time monitoring of safety protection of underground pipeline network work space
- Smart manhole cover





## >> Principle

The EC Sense solid polymer electrochemical technology is a revolutionary innovation in the field of electrochemical detection. This technology is based on the principle of electrochemical catalytic reaction, detecting the output signals of the electrochemical reactions of different gases and accurately measuring the gas concentration through the signal.

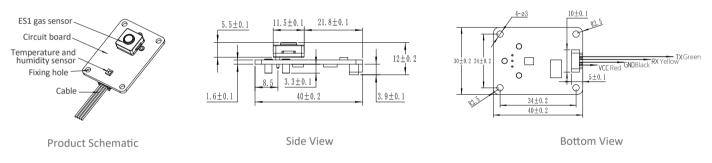
The sensor is composed of three electrodes in contact with the electrolyte. A typical electrode consists of a large surface area of noble metal and other materials. The electrode, electrolyte and the surrounding air are in contact and the gas diffuses into the working electrode. Here the gas will be oxidized, this causes a current, which is proportional to the gas concentration.

## >> Order Informations

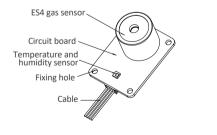
Product	Part Number	Range	Resolution
Hydrogen Sulfide Gas Module	04-TB200B-ES1-H <sub>2</sub> S-100-01	0-100ppm	0.1ppm
Hydrogen Sulfide Gas Module	04-TB200B-ES4-H <sub>2</sub> S-100-01	0-100ppm	0.1ppm
4Pin Cable	02-MOD-CABLE-4PIN-01		

## Structure Diagram (unit: mm)

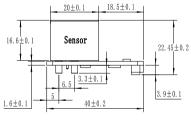
#### TB200B-ES1-H<sub>2</sub>S-100-01 Dimension diagram



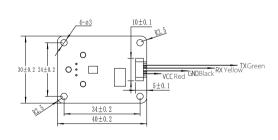
#### TB200B-ES4-H<sub>2</sub>S-100-01 Dimension diagram



Product Schematic

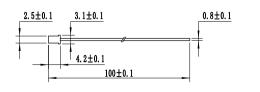


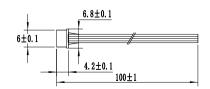
Side View



**Bottom View** 

#### 4Pin cable size diagram







## >> Specification

Principle	Solid Polymer Electrochemical Sensing Technology		
Detection of Gas	Hydrogen Sulfide Gas		
Detection Range	0 - 100ppm; Resolution: 0.1ppm		
Lowest Detection Limit	1ppm		
Full-scale Accuracy Error	± 5% F.S		
Repeatability	< 2%		
Settling Time	Stored in clean air for the first power on < 120 seconds		
	Stored in non-clean air for the first power on < 240 seconds (except in the presence of high concentrations of polluted gas)		
Response Time	T50: < 10 seconds; T90: < 30 seconds		
Calibration Gas	100ppm measurement range: 50ppm Hydrogen Sulfide gas calibration		
	Note: The standard gas uses air as the background gas		
Sensor Expected Lifetime	> 3 years		
	Note: Temperature 0 - $25^{\circ}$ C, Humidity 30 - 70% RH, the measured gas concentration is within the range, and there is no gas environment that affects the warm-up time mentioned above.		
	There is a trace odor within 0.1ppm; 0.41 - 10ppm has an unpleasant odor;		
Physical and Chemical Hazards	Tracheal irritation and conjunctivitis above 10ppm; Olfactory paralysis above 50ppm; Danger of poisoning above 100ppm		
	The standard output is: 3.3V UART digital signal (see below for communication protocol) ; Optional custom Modbus protocol		
Output	Interface definition: VCC- Red, GND- Black, RX- Yellow, TX- Green;		
	Baud rate: 9600 Data bits: 8 bits Stop bits: 1 bit		
Get Data Command	The communication is divided into active uploading and Q & A. The default is Q & A mode after power-on. You can use instructions to switch between the two modes.		
	Return to Q & A mode after power off or switch power mode		
Working Voltage	3.3-5.5V DC		
Working Current	< 5mA		
Power Consumption	25mW @ 5V DC		
Working Temperature	-40 °C to +55 °C		
Optimal Working Temperature	20 °C to 35 °C		
Working Humidity	15% - 95% RH. (Non-condensing)		
Optimum Working Humidity	50% RH.		
Working Pressure	Atm ± 10%		
Circuit Board Size	40 x 30 x 5.6 (mm)		
Module Size	With ES1 sensor: 40 x 30 x 12 (mm); With ES4 sensor: 40 x 30 x 22.45 (mm)		
Weight	TB200B-ES1-H <sub>2</sub> S-100-01 < 15g; TB200B-ES4-H <sub>2</sub> S-100-01 < 25g		
Temperature and Humidity Sensor Data	Temperature Range: (-40 to 85) °C Relative Error: ± 0.2 °C		
	Humidity Measurement Range: (10 - 95)% RH. non-condensing Relative Error: ± 2%		
NA /			
Warranty	12 months from the date of shipment		



## Cross Sensitivity

Gas	Formula	Concentration (ppm)	Response(ppm)
Ammonia	NH <sub>3</sub>	50	0
Carbon Dioxide	CO <sub>2</sub>	1000	0
Carbon Monoxide	CO	50	3
Chlorine	Cl <sub>2</sub>	100	-1.5
Methane	CH <sub>4</sub>	2000	0
Hydrogen	H <sub>2</sub>	100	3
Isopropanol	C₃H <sub>8</sub> O	1000	n.e
Hydrogen Cyanide	HCN	10	0
Sulfur Dioxide	SO <sub>2</sub>	10	n.e
Nitric Oxide	NO	25	0

Note: 1) The above interference factors may vary due to different sensors and service life. Please refer to the actual test results.

2) This table is not complete for all gases, and the sensor may be sensitive to other gases.

#### Disclaimer

The EC Sense performance data stated above is based on data obtained under test conditions using the EC Sense gas distribution system and AQS test software. In the interest of continuous product improvement, EC Sense reserves the right to change design features and specifications without notice. We are not responsible for any loss, injury or damage caused by this. EC Sense assumes no responsibility for any indirect loss, injury or damage resulting from the use of this document, the information contained therein or any omissions or errors herein. This document does not constitute an offer to sell. The data it contains are for informational purposes only and cannot be considered a guarantee. Any use of the given data must be evaluated and determined by the user to comply with federal, state and local laws and regulations. All specifications outlined are subject to change without notice.

## Marning

EC Sense sensors are designed for use in a variety of environmental conditions. However, due to the principles and characteristics of solid polymer electrochemical sensors and to ensure normal use, users must strictly follow this article during storage, assembly and operation of the module. General-purpose PCB circuit board application methods and illegal applications / violation of the application will not be covered by the warranty. Although our products are highly reliable, we recommend checking the module's response to the target gas prior to utilization to ensure on-site use. At the end of the products service life, please do not discard any electronics in the domestic waste, instead follow the local governments electronic waste recycling regulations for disposal.



#### Business Centre Europe and the rest of the world

EC Sense GmbH Wangener Weg 3 82069 Hohenschäftlarn, Germany Tel: +49(0)8178-99992-10 Fax: +49(0)8178-9999-211 Email: office@ecsense.com www.ecsense.com www.ecnose.de

#### Business Centre Asia

Ningbo AQSystems Technology Co., Ltd. F4-17 Buliding, Zhong Wu Technology Park No.228, Jin Gu Bei Road, Yinzhou District NingBo, Zhejiang Provence, P.R. China Post Code: 315100 Tel: +86(0)574 88097236, 88096372 Email: info@aqsystems.cn www.ecsense.cn, www.ecnose.com

TB200B-H<sub>2</sub>S-100ppm\_Technical Specification\_V2.0\_20210723 Copyright@2021 EC Sense GmbH